

2024 CITI Conference

We are the company which can offer you complete solution in Fluoropolymer

Safe Harbor Notice

Except for historical information contained herein, the matters set forth in this presentation are forward looking statements subject to significant risks and uncertainties that could cause actual results to differ materially, including the impact of competitive products and pricing strategies, whether the design is accepted by our customers timely, the prompt introduction of new technologies, the capability for mass production of new products, the risk of excess capacity, the availability of production capacity, the financial stability in terminal markets or other risks, and so on.

Contents

- 1. Company Introduction
- 2. Operating Performance
- 3. Q & A



01 Company Introduction

About ASC



ASC Main products and industry overview



ASC Product



Fluoropolymer semi-product

In response to market demand of fluoropolymer products (PTFE, M-PTFE, PFA, PFA HP, PFA HP Plus, etc.) from semiconductor and various industries, ASC develops and manufactures fluoropolymer lining sheets and welding materials



Fluoropolymer lined equipment

Fluoropolymer lined products are widely used in semiconductor equipment, biochemical technology, pharmaceuticals and fine chemical industries such as high-purity storage tank, ISO Tank and all containers that are in contact with chemicals, as well as customized heat exchangers and overflow tank and other customized product.



Fluoropolymer engineering

In response to the needs of semiconductors and various industries, ASC provides a complete set of services for fluid mechanics calculations, design planning, manufacturing and installation of high-purity chemical equipment systems

ASC Products / Fluoropolymer semi-product



Product / Fluoropolymer Lining Equipment



ISO TANK Container



TEFPASS® Lining Pipe Fitting



Filter Housing



Heat Exchanger



TEFPASS[®] Column



TEFPASS® Column

Valve



Lining Tanks/Equipment

Product / Fluoropolymer Product



TEFPASS® 91D



TEFPASS® Degas Vessel



Hoses



TEFPASS[®] Hose



TEFPASS® Flange Guardian



ETFE Film

Maxflow



Heat Exchanger

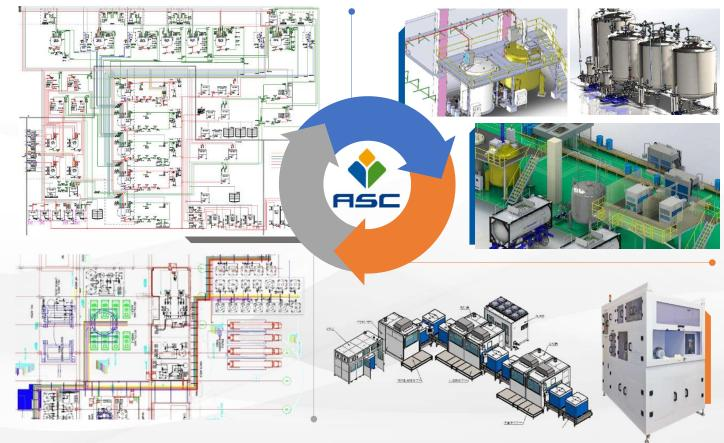
Product / Fluoropolymer related Engineering Solution

For EL Grade Chemical CCB & Filling Station

We offer total solution fluoropolymer engineering for EL grade chemical provider and semiconductor industries.



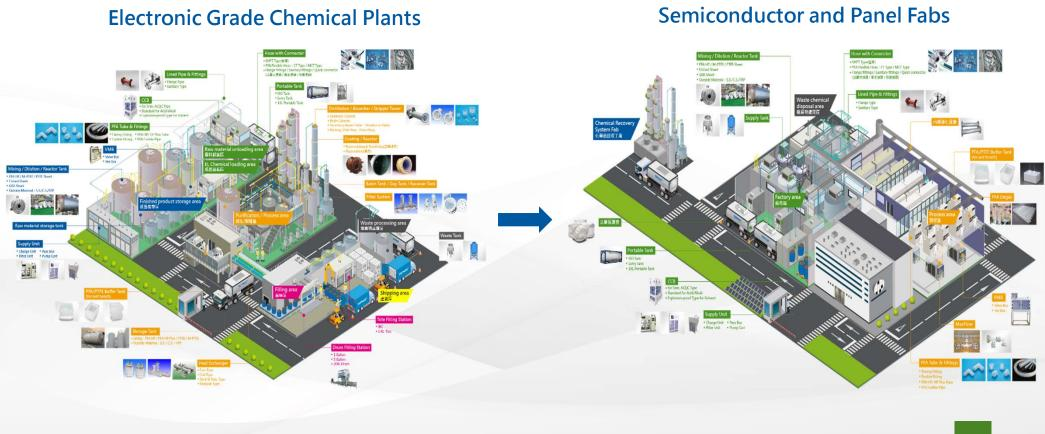
Total Solution Fluoropolymer Provider



Applications TEFPASS® is a key success factor in maintaining stable quality for high-purity chemicals.



Applications from Electronic Grade Chemical Plants to Semiconductor Fabs



Core Value



Product Line	ASC	Competitor	
Raw material	Х	Х	
Semi Product	V	Х	
Final Lined Equipment	V	V	
Engineering service	V	Х	

We can provide key equipment to global manufacturers of electronic chemicals and their local customers in order to facilitate localization.

Product Innovation





We strives to reduce waste and minimize the generation of plastic drum waste.



1000 tote

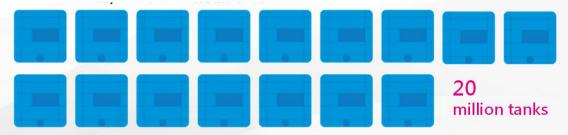




200 waste PE drum creates in 10 years.

100 million tanks

1000L Waste PE tote creates in 10 years.



TEFPASS® Sheet/GBK Lined ISO-Tank creates in 10 years.



16

National Awards

第8屆經濟部國家產業創新獎 績優創新企業



8th National Industrial Innovation Award 2023





7th Taiwan Mittelstand Award 2023



02

Operating Performance



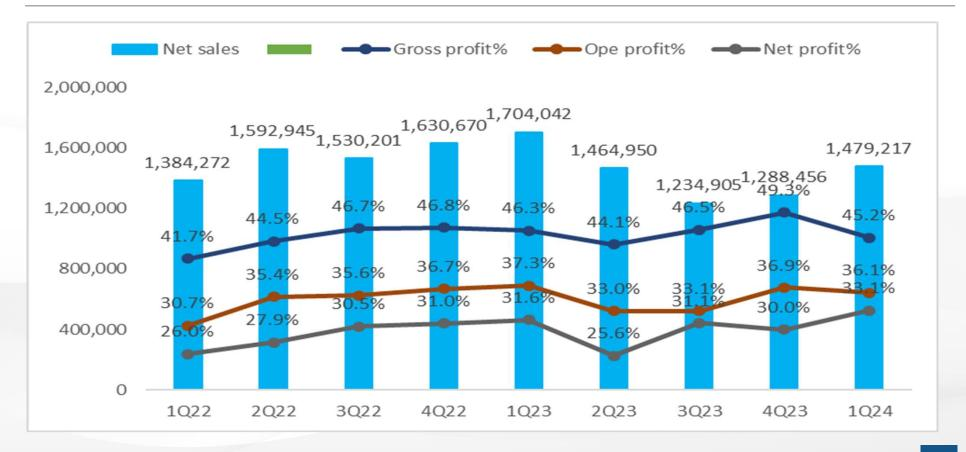
Quarterly Consolidated Income Statement

In NT\$ thousands

(In NT\$ thousands)	會計科目	1Q24	4Q23	QoQ	1Q23	YoY
Net sales	營業收入	1,479,217	1,288,456	15%	1,704,042	-13%
Gross profit	營業毛利	668,056	635,248	5%	789,274	-15%
Operating exp.	營業費用	134,520	156,811	-14%	157,934	-15%
Operating profit	營業淨利	533,536	475,549	12%	634,860	-16%
Non-ope items	營業外收支	49,904	1,903	2522%	17,405	187%
Pre-tax profit	稅前淨利	583,440	477,452	22%	652,265	-11%
Тах ехр.	所得稅費用	93,547	91,519	2%	114,048	-18%
Net profit	本期淨利	489,893	385,933	27%	538,217	-9%
EPS	每股盈餘	6.13	4.84	1.29	6.81	- 0.68
Margins %	比率 %	1Q24	4Q23	QoQ	1Q23	YoY
Gross profit	毛利率	45.2%	49.3%	-4.1%	46.3%	-1.2%
Ope exp.	營業費用率	9.1%	12.2%	-3.1%	9.3%	-0.2%
Ope profit	營業利益率	36.1%	36.9%	-0.8%	37.3%	-1.2%
Non-ope items	業外收支率	3.4%	0.1%	3.2%	1.0%	2.4%
Pre-tax profit	稅前淨利率	39.4%	37.1%	2.4%	38.3%	1.2%
Net Profit	純益率	33.1%	30.0%	3.2%	31.6%	1.5%

Quarterly Sales revenue

In NT\$ thousands



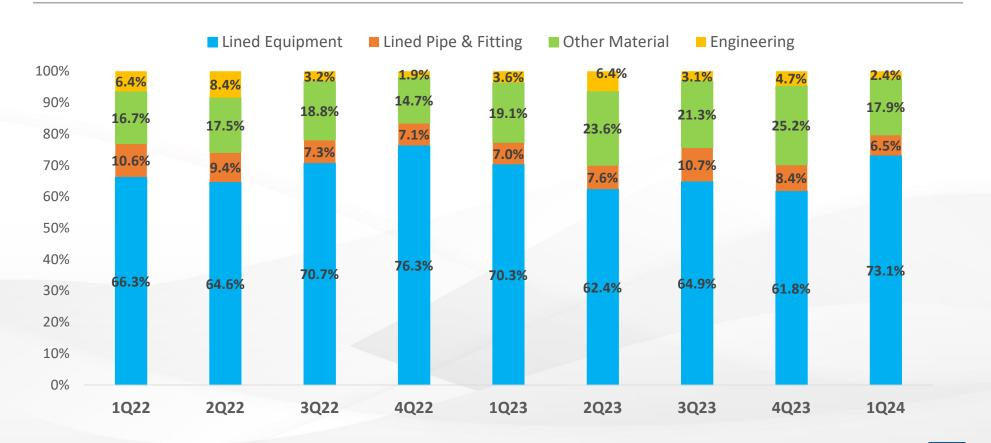
20

2024 Sales revenue % by Industries (產業別)

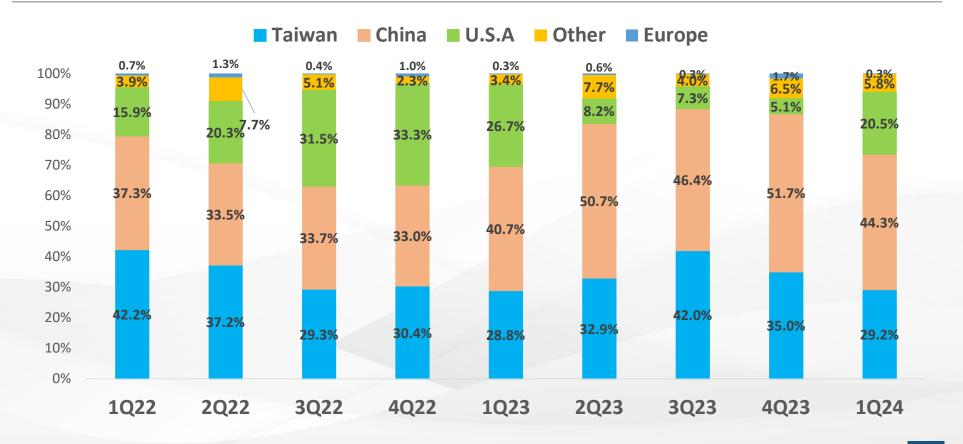


21

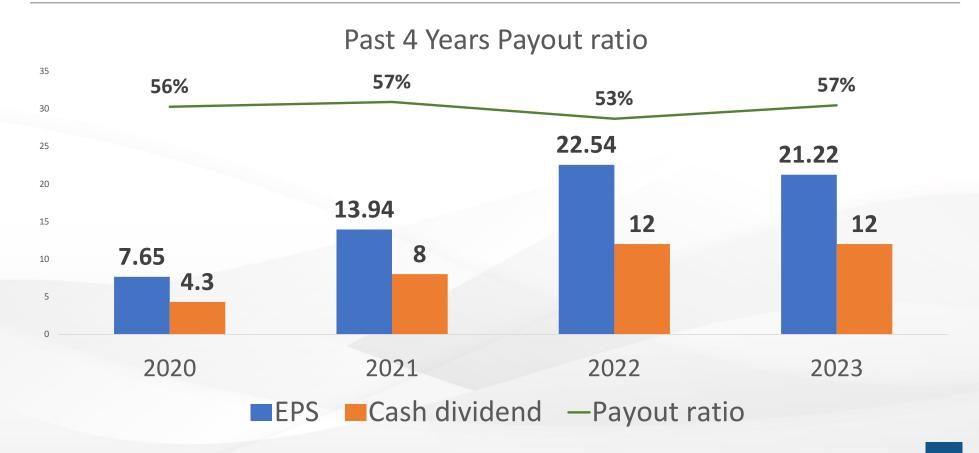
2024 Sales revenue % by Products (產品別)



2024 Sales revenue % by Customers Location (地區別)



Payout Ratio



24



03 Q&A



Investor Relations

Bryson Liu (劉彥志) ir@alliedsupreme.com http://www.alliedsupreme.com

We are the company which can offer you complete solution in Fluoropolymer